

- B. DO NOT INSTALL THIS TRACK IN DAMP OR WET LOCATIONS.
- C. DO NOT INSTALL ANY PART OF THE TRACK SYSTEM LESS THAN 5 FEET ABOVE THE FLOOR.
- D. DO NOT INSTALL ANY LUMINAIRE ASSEMBLY CLOSER THAN 6 INCHES FROM ANY CURTAIN, OR SIMILAR COMBUSTIBLE MATERIAL.
- E. DISCONNECT ELECTRICAL POWER BEFORE ADDING TO OR CHANGING THE CONFIGURATION OF THE TRACK.
- F. DO NOT ATTEMPT TO ENERGIZE ANYTHING OTHER THAN LIGHTING TRACK LUMINAIRES ON THE TRACK. TO REDUCE THE RISK OF FIRE AND ELECTRIC SHOCK, DO NOT ATTEMPT TO CONNECT POWER TOOLS, EXTENSION CORDS, APPLIANCES, AND THE LIKE TO THE TRACK.

Models KBX-X-X-RGB and KBX-X-X-RGBW

Please read all instructions prior to installation and keep for future reference!

- 1. PRODUCT TO BE INSTALLED BY A QUALIFIED ELECTRICIAN.
- 2. USE ONLY WITH CLASS 2 POWER UNIT
- 3. 24 VOLTS DC

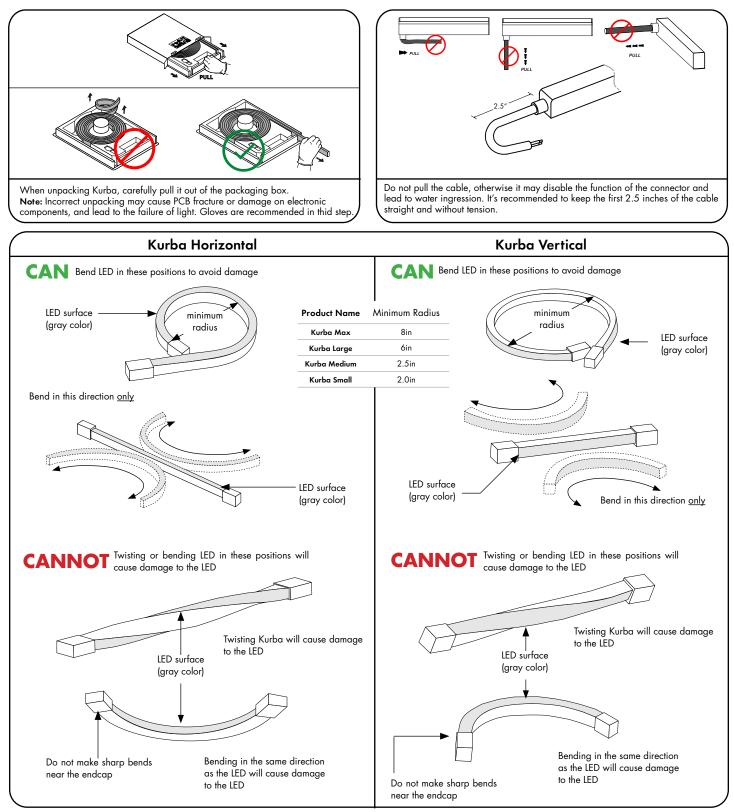
eference! 4. SUITABLE FOR WET LOCATIONS 5. SURFACE MOUNT ONLY REV0.4 03152024

2/7

7777 Merrimac Ave Niles, IL 60714 T 224.333.6033 F 224.757.7557 info@luminii.com www.luminii.com

CAUTION: Reference to below before installing Kurba

6. NO ADHESIVE ALLOWED TO AFFIX THE PRODUCT



Models KBX-X-X-RGB and KBX-X-X-RGBW

Please read all instructions prior to installation and keep for future reference!

- 1. PRODUCT TO BE INSTALLED BY A QUALIFIED ELECTRICIAN.
- 2. USE ONLY WITH CLASS 2 POWER UNIT
- 3. 24 VOLTS DC

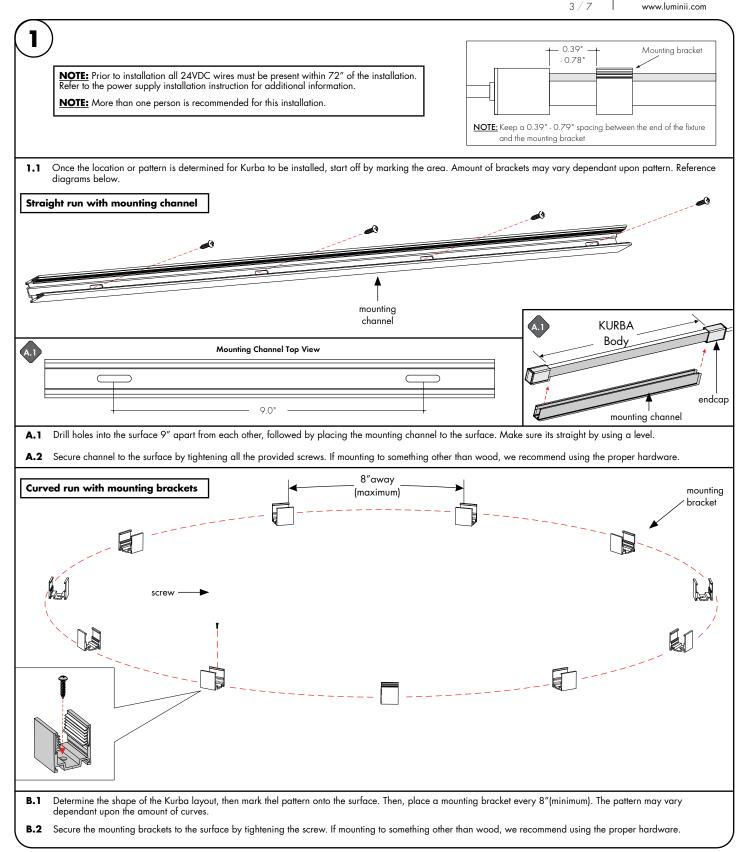
- 4. SUITABLE FOR WET LOCATIONS 5. SURFACE MOUNT ONLY
 - 6. NO ADHESIVE ALLOWED TO AFFIX THE PRODUCT

7777 Merrimac Ave Niles, IL 60714 T 224.333.6033 F 224.757.7557 info@luminii.com

🕲 📶 Umir

REVO.4

03152024



Models KBX-X-X-RGB and KBX-X-X-RGBW

Please read all instructions prior to installation and keep for future reference!

1. PRODUCT TO BE INSTALLED BY A QUALIFIED ELECTRICIAN.

- 2. USE ONLY WITH CLASS 2 POWER UNIT
- 3. 24 VOLTS DC

• for future reference! 4. SUITABLE FOR WET LOCATIONS

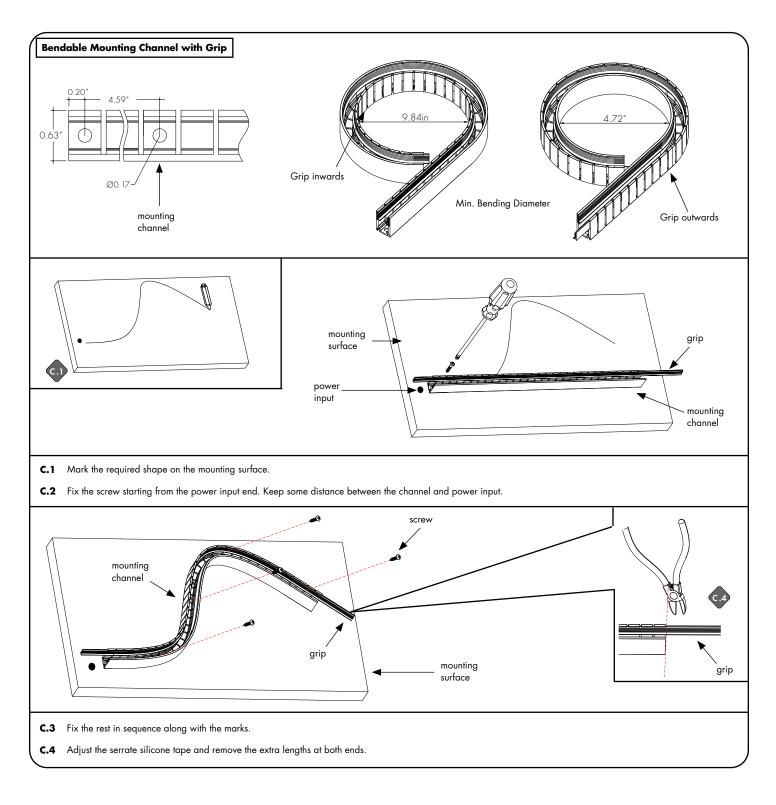
5. SURFACE MOUNT ONLY

6. NO ADHESIVE ALLOWED TO AFFIX THE PRODUCT

> REVO.4 03152024

> > 4 / 7

7777 Merrimac Ave Niles, IL 60714 T 224.333.6033 F 224.757.7557 info@luminii.com www.luminii.com



Models KBX-X-X-RGB and KBX-X-X-RGBW

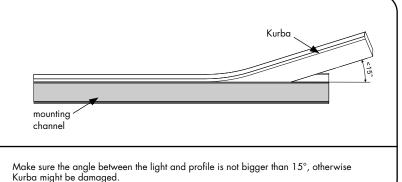
Please read all instructions prior to installation and keep for future reference!

- 1. PRODUCT TO BE INSTALLED BY A QUALIFIED ELECTRICIAN.
- 2. USE ONLY WITH CLASS 2 POWER UNIT
- 3. 24 VOLTS DC

- 4. SUITABLE FOR WET LOCATIONS
 - 5. SURFACE MOUNT ONLY
 - 6. NO ADHESIVE ALLOWED TO AFFIX THE PRODUCT

7777 Merrimac Ave Niles, IL 60714 T 224.333.6033 F 224.757.7557 info@luminii.com www.luminii.com

🖓 🛄 🛄 🛄





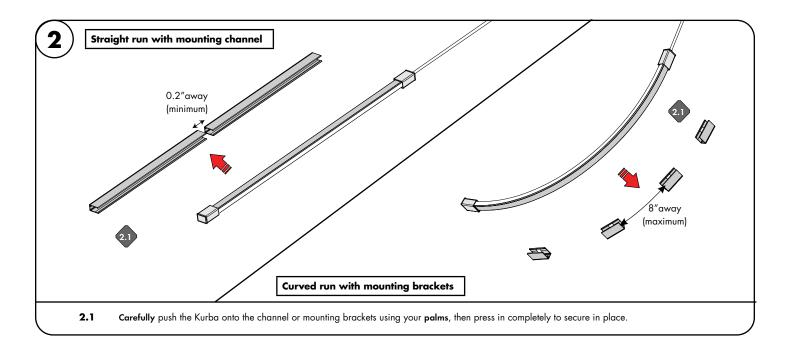
LISTED

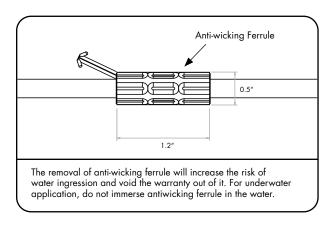
REVO.4

03152024

5/7

When light length longer than 6ft, make sure somebody helps to lift the light, in case the heavy weight of light itself generates too small bending angle or twisting, which may damage Kurba.





Models KBX-X-X-RGB and KBX-X-X-RGBW

Please read all instructions prior to installation and keep for future reference!

- 1. PRODUCT TO BE INSTALLED BY A QUALIFIED ELECTRICIAN.
- 2. USE ONLY WITH CLASS 2 POWER UNIT
- 3. 24 VOLTS DC

p for future reference! 4. SUITABLE FOR WET LOCATIONS

5. SURFACE MOUNT ONLY

6. NO ADHESIVE ALLOWED TO AFFIX THE PRODUCT

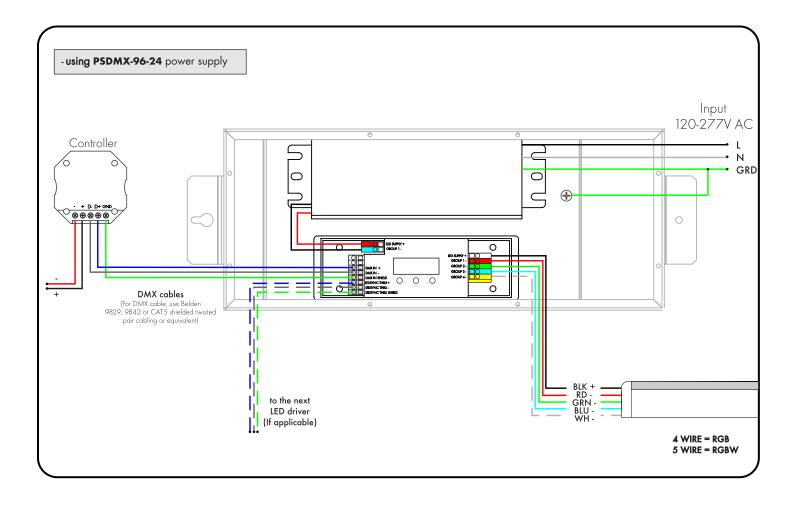
_____ LIST



REVO.4 03152024

6/7

V// Merrimac Ave Niles, IL 60714 T 224.333.6033 F 224.757.7557 info@luminii.com www.luminii.com



Models KBX-X-X-RGB and KBX-X-X-RGBW

Please read all instructions prior to installation and keep for future reference!

1. PRODUCT TO BE INSTALLED BY A QUALIFIED ELECTRICIAN.

- 2. USE ONLY WITH CLASS 2 POWER UNIT
- 3. 24 VOLTS DC
 - 4 VOLTS DC

- SUITABLE FOR WET LOCATIONS
 SURFACE MOUNT ONLY
- 6. NO ADHESIVE ALLOWED TO AFFIX THE PRODUCT



REVO.4 03152024

7 / 7

7777 Merrimac Ave Niles, IL 60714 T 224.333.6033 F 224.757.7557 info@luminii.com www.luminii.com

Removing Kurba from Mounting Brackets

